



# 产品 手册

仪器型号:

4000SP0z8G2z5

西安安泰测试科技有限公司

仪器维修|租赁|销售|测试

地址:西安市高新区纬二十六路 369 号 网址: www.agitekservice.com 电话:400-876-5512 座机:029-88827159



### Features:

- 4000 W Pulse, 0.8 2.5 GHz
- Class B design
- Full VSWR tolerant
- CE & RoHS Compliant
- High Efficiency

### Applications:

- EMC Test applications
- RADAR
- Science

# To view our full amplifier portfolio visit:

www.arworld.us/amplifiers

AR RF/Microwave Instrumentation 160 Schoolhouse Rd Souderton, PA 18964 215.723.8181 info@arworld.us www.arworld.us ISO 9001:2015 Certified ISO 17025:2017 Accredited The Model 4000SP0z8G2z5 is a selfcontained, forced-air-cooled, broadband solid-state microwave amplifier designed for pulse applications at low duty factors where instantaneous bandwidth and high gain are required. The unit provides a conservative 4000 watts minimum peak RF pulse power at the amplifier output connector. Stated power specifications are at the fundamental frequency.

			10
			A CARE AND
·	0	0	0 0
- C	•	•	• •
0			25

The Model 4000SP0z8G2z5 is equipped with a Digital Control Panel (DCP) which provides both local and remote control of the amplifier. The DCP uses a color LCD touch screen and a single rotary knob to offer status reporting and control capability. The display provides Forward Power and Reflected Power values plus amplifier status. Special features include a gain control and RF output level protection.

All amplifier control functions and status indications are available remotely in GPIB/IEEE-488 format, RS-232 serial and Ethernet. The bus interface connector is located on the back panel and positive control of local or remote operation is assured by a keylock on the front panel of the amplifier.

Housed in a stylish contemporary cabinet, the amplifier provides readily available pulsed RF power for a variety of applications in Test and Measurement, (including EMC RF pulse susceptibility testing), Industrial and University Research and Development, and Service applications. AR also offers a broad range of amplifiers for CW (Continuous Wave) applications.

The export classification for this equipment is 3A999.d. These commodities, technology or software are controlled for export in accordance with the U.S. Export Administration Regulations. Diversion contrary to U.S. law is prohibited.



- 4000 W
- 0.8 2.5 GHz

Electrical Specifications					
Parameter	Symbol	Minimum	Typical	Maximum	Unit
Rated Power Output (0.8 – 2.5 GHz)	PSAT	4000			W
Input for Rated Output	Pin			1 0	mW dBm
Pulse Droop-100µs pulse@ 4000 W				-1.0	dB
Operating Frequency	BW	0.8		2.5	GHz
Gain (Small Signal)		66			dB
Gain Reduction Adjustment (when below compression)		20			dB
Flatness (@ rated power)	۵G		±1.5	±2.5	dB
Input Impedance	Z in		50	≤2.0:1	Ohm VSWR
Output Impedance	Z out		50		Ohm
Noise Figure	NF			≤12	dB
Harmonic Distortion up to 1.4 GHz @ ≥3200 W	H2, H3			≤-15	dBc
Harmonic Distortion up to 2.5 GHz	H2, H3			≤-20	dBc
Spurious				-60	dBc
Power Consumption	PD			1800	W

### Absolute Maximum Rating

Exceeding any of the limits listed here may result in permanent damage to the device.				
Parameter	Minimum	Typical	Maximum	Unit
RF Drive			+13	dBm
RF Load		1:1	3: 1 @ rated power	VSWR
<b>RF Load Reflected</b> Will operate without damage or oscillation when connected to any load impedance. Alarm and protection above 1 kW reflected power (i.e., load VSWR > 3:1 @ 4 kW; VSWR > 6:1 @ 2 kW)			25	%
AC Power	100		264	VAC
AC Power	50		60	Hz
Ambient Temperature	+5	+25	+40	°C
Storage Temperature	-20		+50	°C
Altitude			2000	m
Shock/Vibration	Normal Truck Transport			

AR RF/Microwave Instrumentation • 160 Schoolhouse Rd, Souderton, PA 18964 • 215-723-8181 • info@arworld.us • www.arworld.us • ISO 9001:2015 Certified • ISO 17025:2017 Accredited

٦

- 4000 W
- 0.8 2.5 GHz

Mechanical Specifications			
Parameters	Typical	Unit	
Dimensione (With Cabinet) (W x H x D)	50.3 x 53.3 x 83.8	cm	
Dimensions (With Cabinet) (W x H x D)	19.8 x 21 x 33	in	
Dimensions (No Cabinet) 1111 for 10" Dack	48.3 x 48.8 x 77.5	cm	
Dimensions (No Cabinet) – 11U for 19" Rack	19 x 19.2 x 30.5	in	
Waight (With Oghingt)	95	kg	
Weight (With Cabinet)	210	lb	
Weight (No Oghing)	86	kg	
Weight (No Cabinet)	190	lb	
Cooling	Forced air (self-contained fans)		
Acoustical Noise Measured @ 1 Meter	67	dBA	

Regulatory Compliance			
Туре	Standard		
EMC	EMC Directive 2014/30/UE		
Safety	Low Voltage Directive 2014/35/UE		
RoHS	Directive 2011/65/EU		
Export	3A999.d		

Connector Interfaces	
Function	Туре
RF Input	N, female, front
RF Output	7-16, female, rear
<b>RF Forward Sample</b>	N, female, rear
<b>RF Reverse Sample</b>	N, female, rear
Pulse Input	BNC, female, rear
IEEE-488	24-pin
RS-232	9 pin subminiature D
Ethernet	RJ-45
Interlock	15-pin subminiature D
AC	Harting 09120022652 & 09200030301 Axial Screw Terminals: Harting 09120022752 & 19200031421

AR RF/Microwave Instrumentation • 160 Schoolhouse Rd, Souderton, PA 18964 • 215-723-8181 • info@arworld.us • www.arworld.us • ISO 9001:2015 Certified • ISO 17025:2017 Accredited



- 4000 W
- 0.8 2.5 GHz

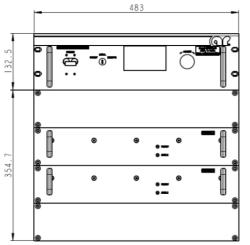
Pulse Capability		
Parameter	Value	
Pulse Width	0.1 – 100 µs	
Pulse Rate (PRF)	50 kHz maximum	
Duty Cycle	5% maximum	
RF Rise and Fall	30 ns maximum (10 - 90 %)	
Delay	$\leq$ 1 µs from pulse input to RF 90%	
Pulse Width Distortion	±25 ns maximum (difference between Pulse input gate and RF pulse)	
Pulse Off Isolation	60 dB minimum	
Pulse Input	+5V nominal / 50 ohms internal termination	

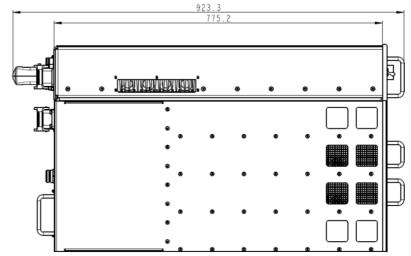
# **Ordering Options**

Model Number	RF Input	RF Output
4000SP0z8G2z5	N (f), front	7-16 (f), rear
4000SP0z8G2z5M1	N (f), rear	7-16 (f), rear
4000SP0z8G2z5M2	Same as 4000SP0z8G2z5 with enclosure removed for rack mounting	
4000SP0z8G2z5M3	Same as 4000SP0z8G2z5M1 with enclosure removed for rack mounting	

Contact your AR RF/Microwave Instrumentation Sales Associate for specific model configuration pricing.

## **Envelope Drawing**

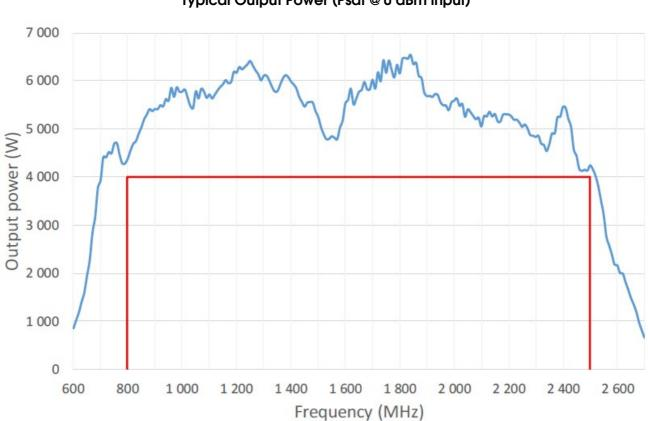




Units=mm; base model 4000SP0z8G2z5 shown

AR RF/Microwave Instrumentation • 160 Schoolhouse Rd, Souderton, PA 18964 • 215-723-8181 • info@arworld.us • www.arworld.us • ISO 9001:2015 Certified • ISO 17025:2017 Accredited

- 4000 W •
- 0.8 2.5 GHz •



Typical Output Power (Psat @ 0 dBm input)

AR RF/Microwave Instrumentation • 160 Schoolhouse Rd, Souderton, PA 18964 To order AR Products, call: 215.723.8181. For an applications engineer call: 800.933.8181. Direct to Service call: 215.723.0275 or email: <u>service@arworld.us</u> For Faxing Orders: 866.859.0582 (Orders Only Please) info@arworld.us

Approved for public release by AR RF/Microwave Instrumentation ISO 9001:2015 Certified • ISO 17025:2017 Accredited Revision 111821